







SOUTH INDIA'S LEADING REAL ESTATE DEVELOPER

We are Casagrand Premier Builders Limited, an ISO certified real estate enterprise committed to building aspirations and delivering value. Established in 2004, we have developed over 38 million square feet of prime residential real estate across Chennai, Bengaluru, Hyderabad and Coimbatore. Over 40,000+ happy families across 140+ landmark properties stand testimony to our commitment, which is in line with our philosophy of creating superior living spaces that reflect our belief.

In the 19th year of our journey, we are all set to progress further with projects worth over ₹ 12,000 crores in the pipeline with lasting value, integrity and quality.



ENTRANCE VIEW



STEP INTO A MAJESTIC TOWNSHIP OF 40 ACRES



ELEVATION VIEW



CHENNAI'S GREATEST LIVING EXPERIENCE

THE LIFE THAT YOU WILL GET HERE, YOU WILL NOT GET ANYWHERE ELSE!

The first ever township of Casagrand, that brings together a never before living experience with state-of-the-art amenities and features. These thoughtfully designed homes will bring luxury to every door step.

This beautifully crafted Roman style community is truly an architectural marvel with a resortlike ambience. The township hosts an International school, an entertainment/shopping mall and a clinic, keeping in mind every convenience that could be brought closer to you. Presenting a world where everything you've ever wanted in a home becomes a reality.



CLUBHOUSE VIEW



SANTA CLARA - AN ENORMOUS 2 ACRES OF ULTRA-MODERN CLUBHOUSE



CASAGRAND'S FIRST EVER TOWNSHIP OF 40 ACRES IN A PRESTIGIOUS ROMAN THEMED RESIDENTIAL COMMUNITY

- » Finely crafted 1402 Roman-themed apartments for Phase I across an expanse of 13 acres
- » Thoughtfully designed 2, 3 & 4 BHK high-rise apartments with 2B+G+36 floors structure
- » The township has a green footprint of 80% open space and 3.5 acres central mother earth area which includes a Tropical forest and a Circular amphitheatre
- » 2 acres of ultra-modern clubhouse with magnificent double height lobbies
- » The township offers 130+ lifestyle amenities with 32,000 sft. of swimming pools (2) equivalent to an olympic size pool
- » 26 acres of naturally verdant landscapes along with Circular amphitheatre, Oxy-planting, Groove garden and much more to add to the greenery
- » One of a kind amenities such as Shia-salt spa, Sky cinema, Human Yoyo, Hydrotherapy, Aerial yoga and many more
- » An International school, Mall, Co-working space, Medical clinic and lots more inside the community to give a finer living experience
- » 100% Vaastu compliant homes with zero dead space
- » Close to prominent IT/ITES, schools, colleges, hospitals, malls & metro station





FIRST TIME IN CHENNAI - 30 ACRES OF OPEN SPACE FOR GREENERY AND RECREATIONAL ACTIVITIES



ELEVATION NIGHT VIEW



METICULOUSLY DESIGNED HIGH-RISE APARTMENTS WITH 36 FLOORS

AMENITIES



OUTDOOR AMENITIES

EXCLUSIVE SPORTS COURTS

- 1 BASKETBALL COURT
- 2 KHO KHO COURT
- 3 TRADITIONAL KABADDI COURT
- 4 TENNIS COURT
- 5 BEACH VOLLEY BALL COURT
- 6 VOLLEYBALL COURT
- 7 FUTSAL COURT
- 8 100 M RACE TRACK

OTHER SPORTS AND WELL-BEING

- 9 SOCCER CAGE
- 10 WALKING AND JOGGING TRACK
- 11 BOX CRICKET
- 12 CRICKET PRACTICE NET
- 13 BICYCLE TRACK
- 14 ARCHERY
- 15 MULTI-RING BASKETBALL COURT
- 16 SKATING / SKATE BOARD ARENA
- 17 OUTDOOR GYM
- 18 OUTDOOR YOGA LAWN
- 19 OUTDOOR YOGA DECK

KIDS

- 20 KIDS PLAY AREA
- 21 FLOOR GAME PLAZA
- 22 JUNGLE GYM
- 23 ADVENTURE / ROCK WALL CLIMBING FOR KIDS
- 24 CHALKBOARD WALL
- 25 HOOKEY RING TOSS
- 26 MINI GOLF
- 27 GIANT SLINGSHOT
- 28 SANDPIT
- 29 KIDS TRAMPOLINE PARK
- 30 KIDS TUNNEL MOUND
- 31 KIDS ZIPLINE
- 32 KIDS BIKE PARK ROGLA
- 33 FRISBEE TRAMPOLINE
- 34 KIDS ROLLER COASTER
- 35 PEDALING MERRY-GO-ROUND

SWIMMING POOL

- 36 POOL DECK
- 37 POOLSIDE FRESCO DINING
- 38 LED SPLASH PAD
- 39 POOLSIDE LOUNGE
- 40 REFRESHMENT CORNER
- 41 DEDICATED KIDS POOL
- 42 POOLSIDE BASKETBALL HOOP
- 43 CABANA DECK
- 44 SPA HYDRAULIC WATER MASSAGE BED
- 45 JACUZZI / HYDROTHERAPY
- 46 POOLSIDE THEATRE
- 47 ISLAND SEATING AREA IN THE POOL
- 48 RAIN CURTAIN
- 49 CHANGING ROOMS (M/F)
- 50 SHOWER ROOMS (M/F)
- 51 OUTDOOR RAIN SHOWER

ENTERTAINMENT & FEATURES

ENTERTAINMENT

- 52 MULTI-PURPOSE LAWN
- 53 CENTRAL BASILICA
- 54 CAMPFIRE WITH SWING

FEATURES

- 55 BUS AND SHUTTLE ARRIVAL
- 56 STATUE OF HERCULES
- 57 ENTRANCE PLAZA
- 58 AIR PAVILION
- 59 PET PARK
- 60 IMPERIAL AVENUE
- 61 TROPICAL FOREST WITH ELEVATED WALKWAY
- 62 LABYRINTH GARDEN
- 63 APOLLO GARDEN
- 64 SOUL GARDEN
- 65 LEISURE PAVILION
- 66 TETHY'S PAVILION
- 67 TETHY'S PICNIC
- 68 GRASS MOUND WITH HAMMOCK
- 69 HERBS & SPICES GARDEN

- 70 HYACINTH GARDEN
- 71 ROMAN BRIDGE
- 72 LUSH GREEN WALL
- 73 AUGUSTINE OF HIPPO STATUE MOUND
- 74 ROLLING MOUND
- 75 PICNIC CORNER
- 76 SHALLOW POND WITH ISLAND
- 77 AQUILEIA PARK
- 78 GIANT TRAMPOLINE
- 79 GARDEN SEATING PATIO
- 80 CORINTH CANAL
- 81 SPORTS GALLERY
- 82 CITRUS PLAZA
- 83 PALM MOUND PATIO
- 84 OUTDOOR SEATING LAWN
- 85 AQUA RETREAT
- 86 FOUNTAIN OF WEALTH
- 87 OUTDOOR RAINSHOWER PLAZA

CLUBHOUSE AMENITIES

ENTERTAINMENT & CONVENIENCE

- 88 MINI THEATRE
- 89 MULTI-PURPOSE HALL WITH PRE-FUNCTION LOUNGE
- 90 STEAM, SAUNA AND JACUZZI
- 91 UNISEX SALON AND SPA
- 92 SKY CINEMAS
- 93 LEARNING CENTRE
- 94 BUSINESS CENTRE
- 95 CONFERENCE ROOM
- 96 ENTERTAINMENT LOUNGE
- 97 PARTY TERRACE AND OUTDOOR DINING
- 98 GUEST BEDROOMS
- 99 PRIVATE TERRACE FOR GUEST

INDOOR GAMES

- 100 ARCADE ROOM
- 101 BILLIARDS
- 102 BOARD GAMES
- 103 TABLE TENNIS
- **104 HOOKEY RING TOSS**

- 105 AIR HOCKEY
- 106 DART BOARD
- 107 FOOSBALL

SPORTS, FITNESS AND WELL-BEING

- 108 SQUASH COURT
- 109 BADMINTON COURT
- 110 CRICKET SIMULATOR
- 111 ZUMBA / AEROBICS / YOGA
- 112 INTERACTIVE GYM
- 113 GYM

KIDS PLAY AREA

- 114 CRECHE
- 115 KIDS LIBRARY
- 116 CONFINED KIDS PLAZA
- 117 KIDS ROCK CLIMBING WALL WITH BALL PIT
- 118 TODDLER PLAY AREA
- 119 DIY TOY TRACK
- 120 INDOOR TREE PLAZA
- 121 LEGO WALL
- 122 KIDS CAMP IN
- 123 RC RACING TRACK
- 124 STORY NOOK
- 125 INTERACTIVE CYCLE RIDER

FACILITIES

131 CAFETERIA

132 FMS ROOM

HALL

136 CLINIC

129 ATM

126 BICYCLE RACK

127 CAR WASH BAY

128 CAR CHARGING BAY

130 ASSOCIATION ROOM


133 CONVENIO STORE

135 STORAGE ROOM

134 PANTRY & KITCHEN WITH PARTY



AMPHITHEATRE VIEW



PRODIGIOUS OPEN-AIR THEATRE WITHIN THE TROPICAL FOREST -A NEVER SEEN BEFORE FEATURE IN CHENNAI



CLUBHOUSE AERIAL VIEW



PROVIDES BEST IN CLASS INDOOR AMENITIES FOR THE RESIDENTS



SWIMMING POOL VIEW



2 MASSIVE SWIMMING POOLS OF 32,000 SFT. THAT'S EQUIVALENT TO AN OLYMPIC SIZE POOL



OUTDOOR SPORTS AREA



OFFERS AN ARENA FOR SPORTS AMENITIES SUCH AS TENNIS COURT, BEACH VOLLEYBALL, KABADDI COURT, KHO-KHO COURT AND SKATING RINK



TROPICAL FOREST VIEW



3.5 ACRES OF CENTRAL MOTHER EARTH PLANNED WITH A BEAUTIFUL TROPICAL FOREST




AMPHITHEATRE WITH PODIUM LANDSCAPE VIEW



ROMAN-THEMED CIRCULAR AMPHITHEATRE TO HOST 560+ AUDIENCES





WHY CASAGRAND FITTED HOMES?

To make Homebuyer's Life Easy, Casagrand Fitted Homes provides the One-Stop Solution with all the essential fitments a new home must have, where you don't have to handle the hassles of getting your woodwork & electrical fittings done.


HOW CASAGRAND FITTED HOMES MAKE YOUR LIFE CONVENIENT?

- Hassle-free experience to the Homebuyers where you can just move in right away
- You don't have to deal with the stressful interior executions
- Our Contemporary styled finishes & fittings are designed to match any home

WHAT DO WE OFFER?

Carefully chosen high-end specifications with international material quality that best suit your home & meet your needs and are classified into 2 variants – Plush & Luxe.





PAYMENT SCHEDULE

All our superior Fitments are offered at a competitive price. Bought-out EWA (Electrical, Whitegoods & Accessories) items are at par compared to the market players, & the Woodworks are as per the Market standards.

THE PAYMENT SCHEDULE IS MADE CONVENIENT.


5%	85%	10%
payment at the time of unit booking	payment during work-in-progress	payment during the unit handover




FOR MORE DETAILS CALL

© +917358132669

Info.fh@casagrand.co.in



DOUBLE HEIGHT LOBBY VIEW



WELCOMING RESIDENTS WITH GRANDEUR - THE CLUBHOUSE BOASTS A DOUBLE HEIGHT ENTRANCE LOBBY

HOMES AS FINE AS THE BRIGHTEST STAR

PRODUCT SUPERIORITY



THE BEST OF PRODUCT SUPERIORITY

Casagrand Suncity is a Prestigious Roman-Themed community spread across 40 Acres on Kelambakkam-Vandalur road, consisting of 1402 finest 2, 3 & 4 BHK apartments on 13 acres as Phase 1.

- Offering 130+ Amenities, the best in market!
- 2 Acres of Ultra-modern Clubhouse Forum.
- 2 Swimming pools of size 32000 Sft.

Prodigious open-air theatre within the Tropical forest – a never seen before feature in Chennai.

9 Acres of Central earth and Podium space providing the best of views from the towers.

The community boasts up to 30 acres of open space.

Spacious planning with the finest of material furnishing and accessories for an exceptional lifestyle.

Master & unit plans designs are based on five important pillars in planning: Light, Ventilation, Vaastu, Privacy and Aesthetics.

100% Vaastu compliant homes.

Efficiency in spatial planning.

I. PRESENTING YOU A COMMUNITY WITH THE BEST OF ARCHITECTURE & FINESSE

Phase 1 spans across 13 acres, accommodating a total of 1402 apartments.

Two Basement + G + 36 floor structure is adorned with a Contemporary Roman Façade design, showcasing charming elements like ceremonial domes, pointed pediments and lonic columns, all highlighted by elegant facade lighting.

A monumental Roman-Themed entrance gateway welcomes into the community - Entrance archway beautified with water fountains and Roundabout space with Majestic Roman Sculpture.

2 acres of ultra-modern Clubhouse in Phase 1 is designed within the community providing best in class indoor amenities for the residents.

Welcoming residents with grandeur, the clubhouse boasts a double-height entrance lobby.

A premium welcoming element – Magnificent Triple height lobbies for all the blocks.

Well planned pedestrian walkway & bicycle tracks all around the site connecting the entire community and meticulously planned basement parking to create 100% vehicle free zone within the community. Building orientation ensures maximum wind flow and minimum heat gain for every apartment.

Barrier-friendly community for kids and senior citizens designed with ramps & handrails.

Each lift core is thoroughly equipped to accommodate up to 20 passengers comfortably.

II. A NEIGHBOURHOOD ONE WITH NATURE

The community boasts an efficient building footprint where 80% of land area is open space.

The 3.5 acres central mother earth area includes a Tropical forest and Circular Amphitheatre, contributing to a 20 percent increase in air purity.

Podium landscape of 5.5 acres between the blocks, enhancing the community experience for all age groups.

Gross area of 26 acres is engaged with naturally verdant landscapes amidst the community is one of the key features of the project.

Private terraces are provided for the apartments on Ground level connecting the indoors with the ground landscape.

Experience the lush greenery of the Oxy-zone planting, Groove garden, Tree plaza, Bloom garden and DIY organic gardens as you take a stroll inside the community.

Reflexology pathways & Zen meditation garden for relaxing your senses.

III. OFFERING YOU 130+ AMENITIES THE BEST IN MARKET

Phase 1 features an exclusive swimming pool: 20,000 Sft Pool and deck with Lap pool, Slider, Splashpad, Basketball hoop, Spa seaters, Jacuzzi / Hydrotherapy, and Kids pool with Water gun.

Ensuring for Exclusive sports amenities such as Tennis Court, Beach Volleyball, Kabaddi Court, Kho-Kho Court, and Skating Arena. The project features courtyards that include a vibrant Kids play zone, Multi-purpose social gathering decks, Romanthemed gardens with leisure seating and Open landscaped parks spread across the project offering a children's play area equipped with TOT-LOT, Sonic interactive play arch, Hamster wheel, Human Yoyo, Musical lawns, Treehouse and more.

The clubhouse offers residents opulent facilities like AV rooms, Spa, Shio-salt Room, Unisex-Salon, Cafeteria & Sky cinemas providing a tranquil space to relax and rejuvenate.

Indulge in grandeur with a multipurpose party hall, additional spill-over space, and a trendy buffet and kitchen in the clubhouse, providing residents with a cool and inviting place to host their guests.

Indoor kids play, Creche, and Learning center for children's learning and entertainment.

Shoot the goal - Indoor games like Billiards, Board games, Foosball, Table Tennis, Air hockey etc.

Video games lounge and gaming arcade to escape the reality.

Indulge in fitness within the community:

- Outdoor gym, Yoga Meditation Deck amidst the landscaped outdoor spaces.
- Walking, jogging and cycling tracks along the periphery of the community.
- Indoor Gym, TRX Training, Squash Court & Badminton Court in the clubhouse for everyday fitness.
- Indoor Yoga & Meditation, Aerial yoga, Aerobics and Zumba in the club for a healthy lifestyle.

Amenities like Co-working space, ATM, Convenience store, Clinic etc. are facilitated for your comfort and convenience.

Party lawn and Sky cinemas with Refreshment counters for residents to enjoy their evenings with communal activities.

Kids amenities like Kids Zipline, Skating arena, Rock climbing wall, Bermed play lawns, Treehouse with outdoor camping tents, Jungle gym, Trampoline with Water sprinklers, etc., provide an exciting outdoor environment.

IV. CHOOSE OUR LUXURIOUS SIGNATURE APARTMENTS TO UPGRADE YOUR LIFESTYLE

APARTMENTS:

Wide & Designer Main door with architrave and door number signage – a space to personalize your entrance.

Digital door lock system with four independent unlocking features.

600 x 1200 mm Luxurious vitrified flooring tiles in Living, Lounge, Dining, Kitchen & Bedrooms.

Anti-skid vitrified flooring tiles provided in bathrooms and balcony.

5-amp weatherproof socket provided in the balcony for your functional convenience.

Rain shower column and a luxurious granite counter with counter-top washbasin provided in Master bathrooms.

Premium range CP Sanitary for added luxury to all the units.

2' Long trench provided in shower area of Master Toilets.

Cloth drying pulley hangers in the balconies for everyday convenience.

Pest-free square SS designer gratings are provided in the bathrooms and kitchen respectively.

Intricately detailed lift facia with carved wall detailing & lighting.

Designer floor identification signage at every floor level.

V. EFFICIENCY IN SPACE PLANNING

Uninterrupted visual connectivity - all bedrooms & balconies will be facing Central earth or exterior.

Three blocks along with Centralized Tropical landscape

and Podium landscape are planned in such a way there is no overlooking between the apartments.

Building orientation ensures maximum wind flow and minimum heat gain for every apartment.

Barrier-friendly community for kids and senior citizens designed with ramps & handrails.

All bedrooms, living & kitchen are consciously planned to be well ventilated from the exterior or the courtyards.

A foyer in most apartments to ensure privacy.

Convenient AC ODU spaces serviceable from the interior.

Dedicated Washing machine space is provided in all the apartments.

Common wash basin provided in all the apartments.

Buffer planting to maintain privacy for residents.

VI. CONSIDERING VAASTU, WE GOT THAT SORTED TOO

Most Apartments having North or East facing entrance.

- All apartments with SW bedrooms.
- All apartments with kitchen placed in SE & NW.
- Most apartments have East or North facing kitchen hobs.
- No bedrooms have headboard in the north.
- No apartments have toilets in SW or NE corner.

MASTER PLAN

2

OUTDOOR AMENITIES

EXCLUSIVE SPORTS COURTS

1. BASKETBALL COURT

- 2. KHO KHO COURT 3. TRADITIONAL KABADDI COURT
- 4. TENNIS COURT
- 5. BEACH VOLLEY BALL COURT
- 6. VOLLEY BALL COURT WITH SEATING GALLERY
- 7. FUTSAL COURT
- 8. 100 M RACE TRACK
- OTHER SPORTS AND WELLBEING
- 9. SOCCER CAGE **10.WALKING, JOGGING TRACK** 11. BOX CRICKET 12. CRICKET PRACTICE NET 13. BICYCLE TRACK 14. ARCHERY 15. MULTI RING BASKET BALL COURT 16. SKATING / SKATE BOARD ARENA 17. OUTDOOR GYM 18. OUTDOOR YOGA LAWN
- 19. OUTDOOR YOGA DECK

KIDS

20. KIDS PLAY AREA 21. FLOOR GAME PLAZA 22. JUNGLE GYM 23. ADVENTURE/ROCK WALL CLIMBING FOR KIDS 24. CHALKBOARD WALL 25. HOOKEY RING TOSS 26. MINI GOLF 27. GIANT SLINGSHOT 28. SANDPIT 29. KIDS TRAMPOLINE PARK **30. KIDS TUNNEL MOUND** 31. KIDS ZIPLINE 32. KIDS BIKE PARK ROGLA 33. FRISBEE TRAMPOLINE 34. KIDS ROLLER COASTER 35. PEDALING MERRY GO ROUND

SWIMMING POOL

36. POOL DECK 37. POOLSIDE FRESCO DINING 38. LED SPLASH PAD **39. POOLSIDE LOUNGE 40. REFRESHMENT CORNER** 41. DEDICATED KIDS POOL 42. POOLSIDE BASKETBALL HOOP 43. CABANA DECK 44. SPA HYDRAULIC WATER MASSAGE BED 45. JACUZZI / HYDROTHERAPY 46. POOLSIDE THEATER 47. ISLAND SEATING AREA IN THE POOL 48. RAIN CURTAIN 49. CHANGING ROOMS (M/F) 50. SHOWER ROOMS (M/F) 51. OTDOOR RAIN SHOWER **ENTERTAINMENT & FEATURES** ENTERTAINMENT

52. MULTIPURPOSE LAWN 53. CENTRAL BASILICA 54. CAMPFIRE WITH SWING

FEATURES

55. BUS AND SHUTTLE ARRIVAL 56. SCULPTURE PEDESTAL WITH WATER FEATURE 57. ENTRANCE PLAZA 58. AIR PAVILION 59. PET PARK 60. IMPERIAL AVENUE 61. TROPICAL FOREST WITH ELEVATED WALKWAY 62. LABYRINTH GARDEN 63. APOLLO GARDEN 64. SOUL GARDEN 65. LEISURE PAVILION 66. TETHYS PAVILION

- 67.
- THTHYS PICNIC GRASS MOUND WITH HAMMOCK HERBS & SPICES GARDEN HYACINTH GARDEN 68.
- 69.
- 70. ROMAN BRIDGE
- 71. LUSH GREEN WALL 72.
- 73. ST.AUGUSTINE OF HIPPO STATUE
- MOUND
- 74.
- 75.
- ROLLING MOUND PICNIC CORNER SHALLOW POND WITH ISLAND 76. 77.
- AQUILEIA PARK
- GIANT TRAMPOLINE 78.
- 79. GARDEN SEATING PATIO 80. CORINTH CANAL
- 81.
- 82.
- SPORTS GALLERY CITRUS PLAZA ST. VENUS DE MILO PLAZA OUTDOOR SEATING LAWN 83. 84.
- AQUA RETREAT FOUNTAIN OF WEALTH 85.
- 86. OUTDOOR RAIN SHOWER PLAZA 87.

CLUBHOUSE AMENITIES

ENTERTAINMENT & CONVENIENCE

88 MINI THEATRE MULTIPURPOSE HALL WITH PREFUNCTION LOUNGE 89. STEAM, SAUNA, JACUZZI UNISEX SALON AND SPA 90 91. SKY CINEMAS LEARNING CENTER 92 93. BUSINESS CENTER CONFERENCE ROOM 94 95. ENTERTAINMENT LOUNGE 96 PARTY TERRACE AND OUTDOOR DINING 97 GUEST BEDROOMS 98 99. PRIVATE TERRACE FOR GUEST

INDOOR GAMES

100. ARCADE ROOM 101. BILLIARDS 102. BOARD GAMES 103. TABLE TENNIS 104. HOKEY RING TOSS 105. AIR HOCKEY 106. DART BOARD 107. FOOSBALL

SPORTS, FITNESS AND WELLBEING

108. SQUASH COURT **109. BADMINTON COURT** 110. CRICKET SIMULATOR 111. ZUMBA / AEROBICS / YOGA 112. INTERACTIVE GYM 113. GYM KIDS PLAY AREA 114. CRECHE 115. KIDS LIBRARY 116. CONFINED KIDS PLAZA 117. KIDS ROCK CLIMBING WALL WITH BALL PIT 118. TODDLER PLAY AREA 119. DIY TOY TRACK 120. INDOOR TREE PLAZA 121. LEGO WALL 122. KIDS CAMP IN 123. RC RACING TRACK 124. STORY NOOK 125. INTERACTIVE CYCLE RIDER FACILITIES 126. BICYCLE RACK 127. CAR WASH BAY 128. CAR CHARGING BAY

- 129. ATM
- 130. ASSOCIATION ROOM
- 131. CAFETERIA
- 132. FMS ROOM
- 133. CONVENIO STORE
- 134. PANTRY & KITCHEN WITH PARTY HALL
- 135. STORAGE ROOM
- 136. CLINIC







CLUBHOUSE AND SWIMMING POOL VIEW



INDEPENDENTLY DESIGNED 5500 SFT. PARTY HALL & LOUNGE PLANNED TO OVERLOOK SWIMMING POOL

BASEMENT PLANS

E











GROUND FLOOR



~**-**

Ν

KEY PLAN





A-2004 A-2804 A-2005 A-2805 α A-2003 A-2803 A-2006 CORRIDOR A-2806 П LIF A-2002 A-2007 A-2802 A-2807 A-2001 A-2801 A-2008 A-2808 LIF LITT LIFT 10 A-2009 A-2809 A-2012 A-2812 A-2010 A-2011 A-2810 A-2811 20THTO 28TH FLOOR

3RD TO 18TH FLOOR

KEY PLAN

N





30TH TO 36TH FLOOR

A-1904 & A-2904 A-1905 & A-2905 A-1903 & A-2903 A-1906 & A-2906 CORRIDOR LIF A-1902 & A-2902 A-1907 & A-2907 A-1901 & A-2901 A-1908 & A-2908 LIE LIF LIFT A-1909 & A-2909 A-1912 & A-2912 A-1910 & A-2910 A-1911 & A-2911 **REFUGE FLOOR PLAN**



N

(19TH & 29TH)





GROUND FLOOR



1ST & 2ND FLOOR





3RD TO 18TH FLOOR



20TH TO 28TH FLOOR



E



E

KEY PLAN

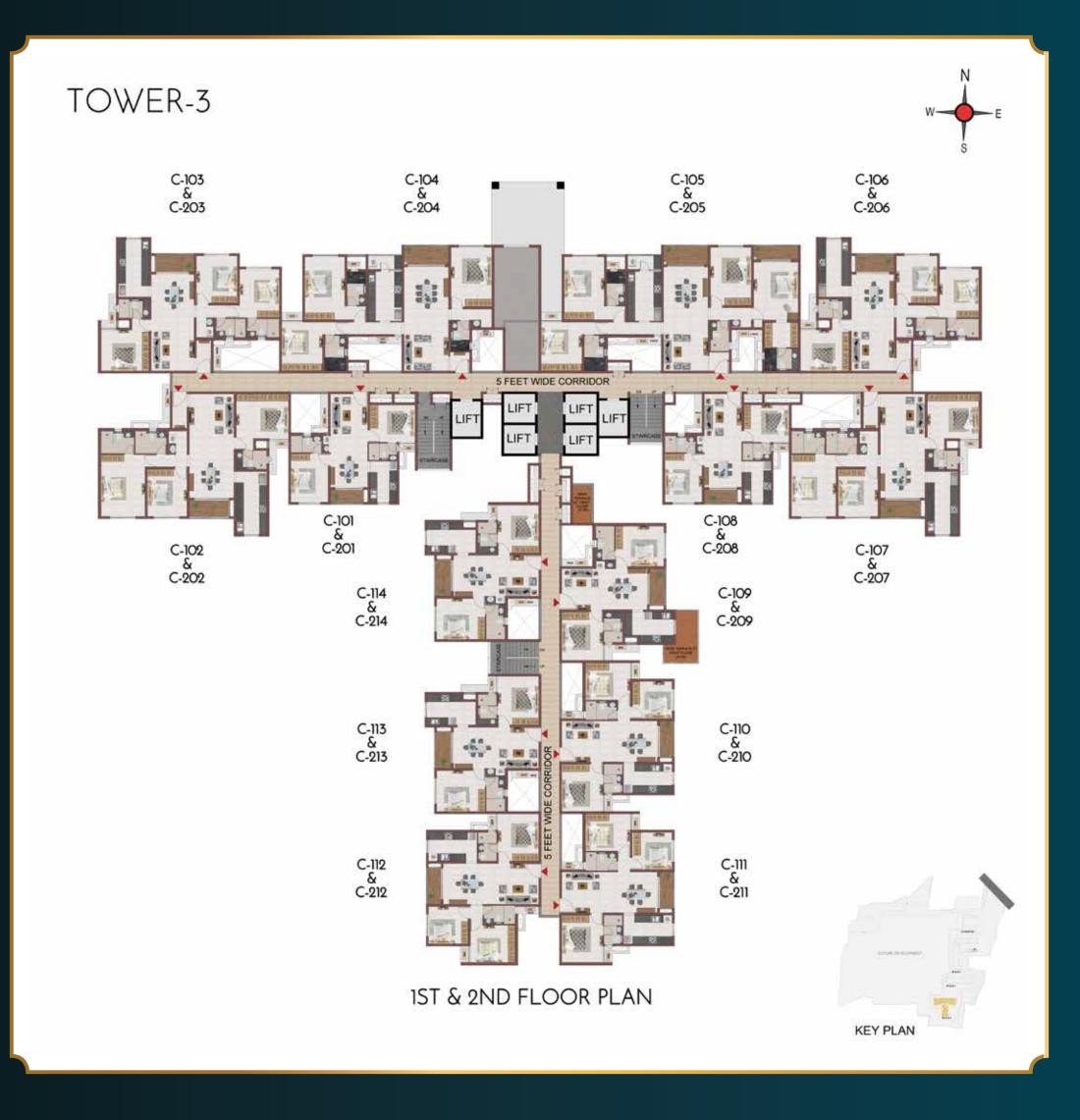
30TH TO 36TH FLOOR

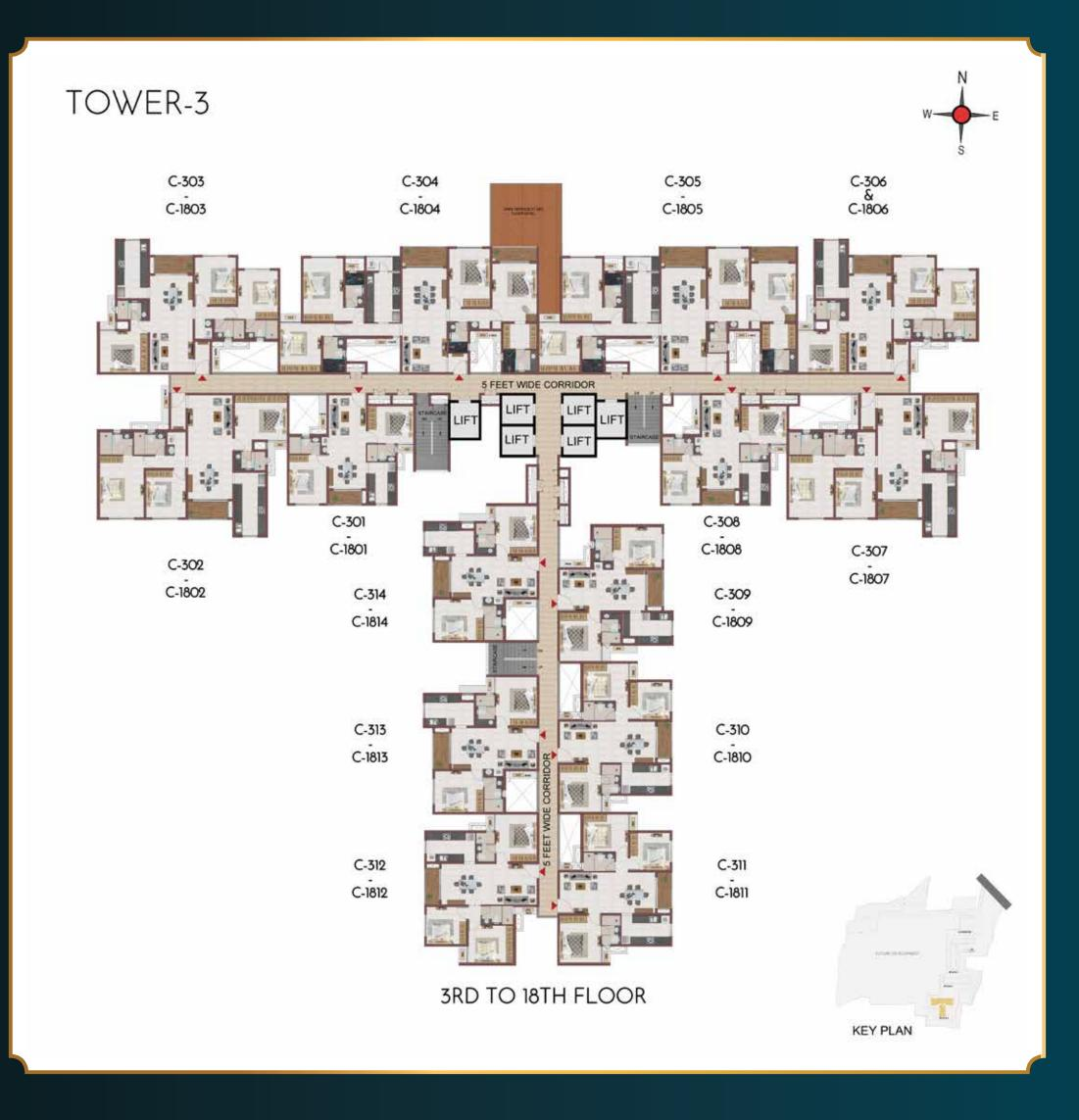


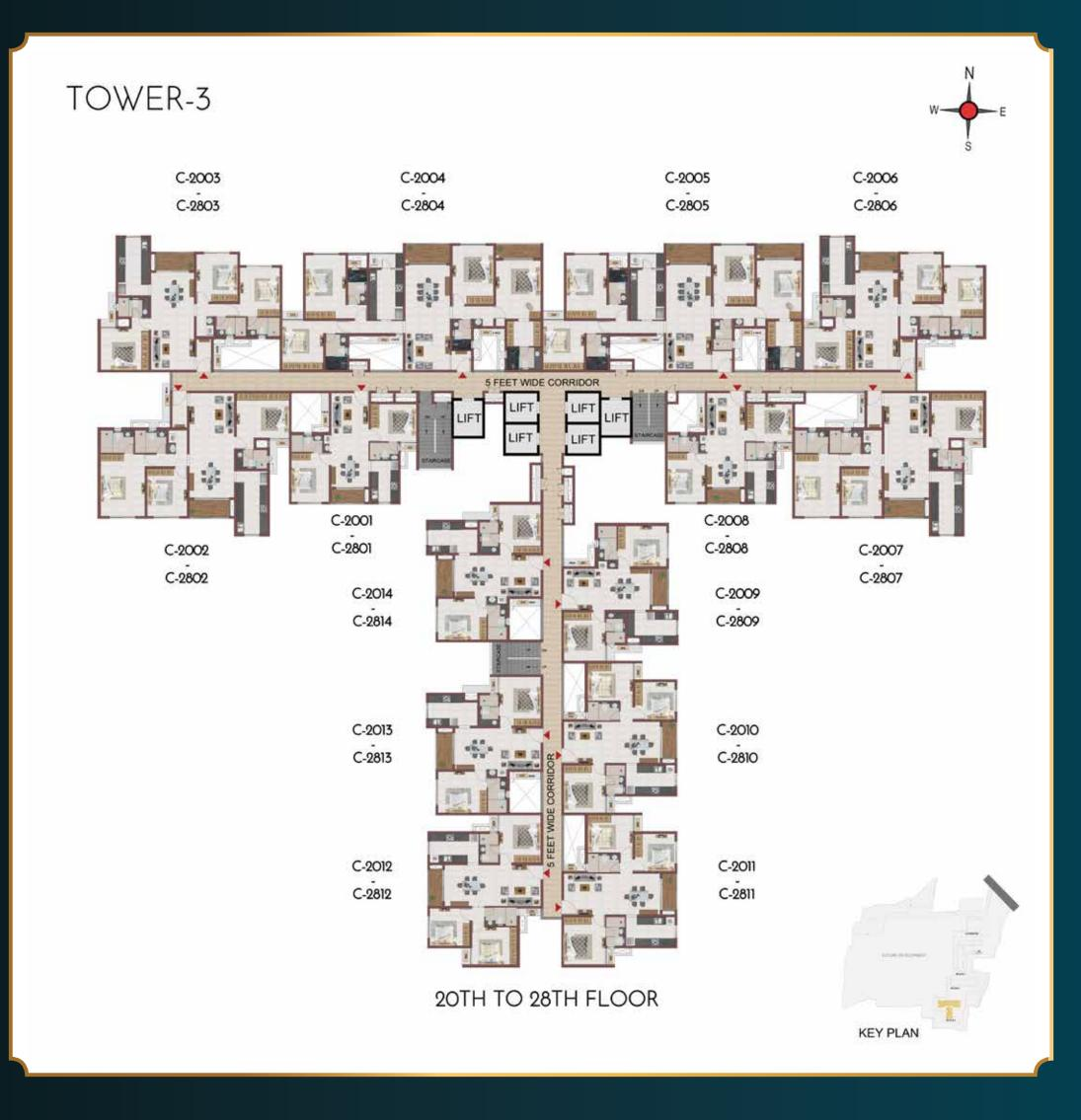
REFUGE FLOOR PLAN (19TH & 29TH)

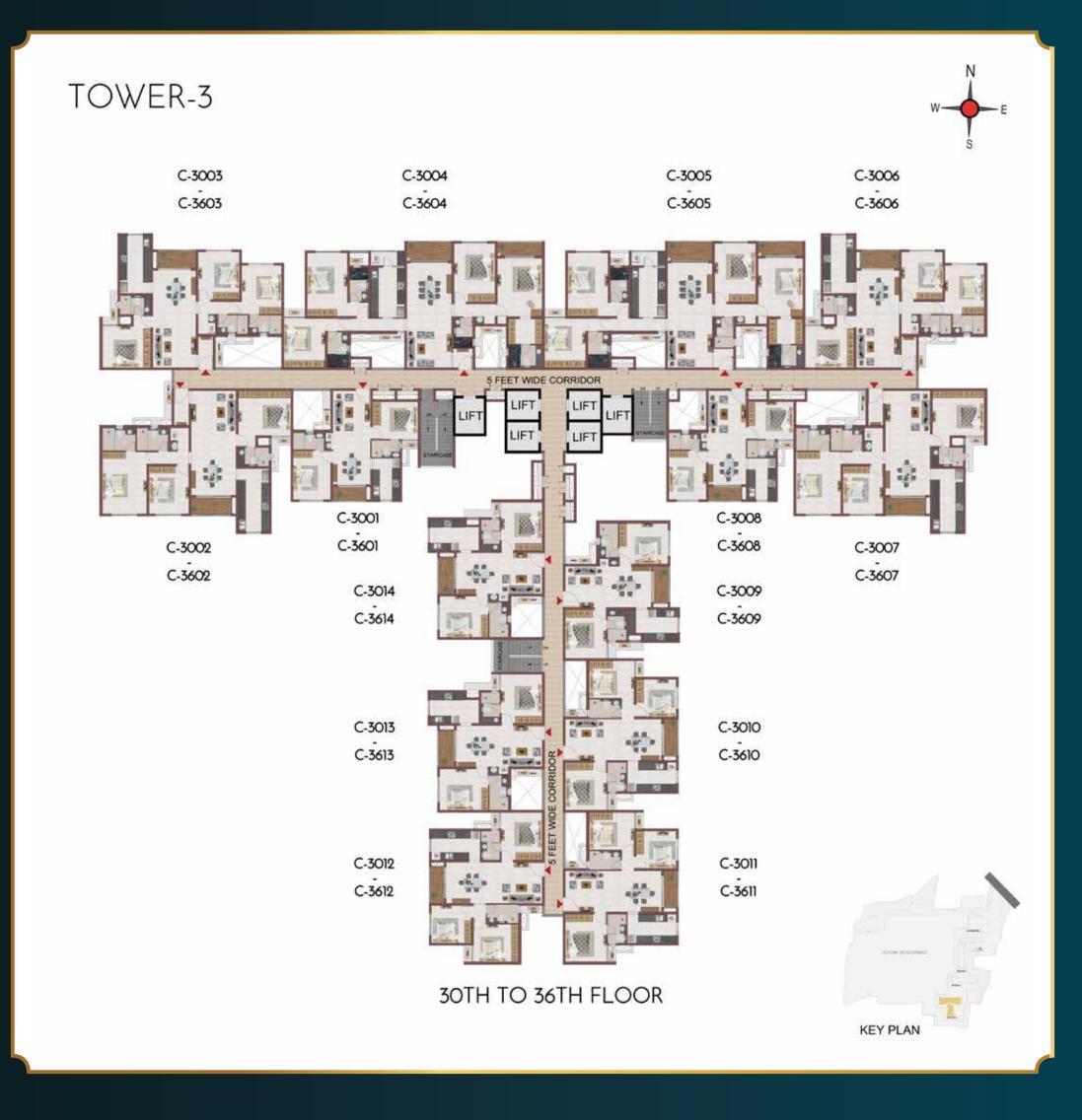


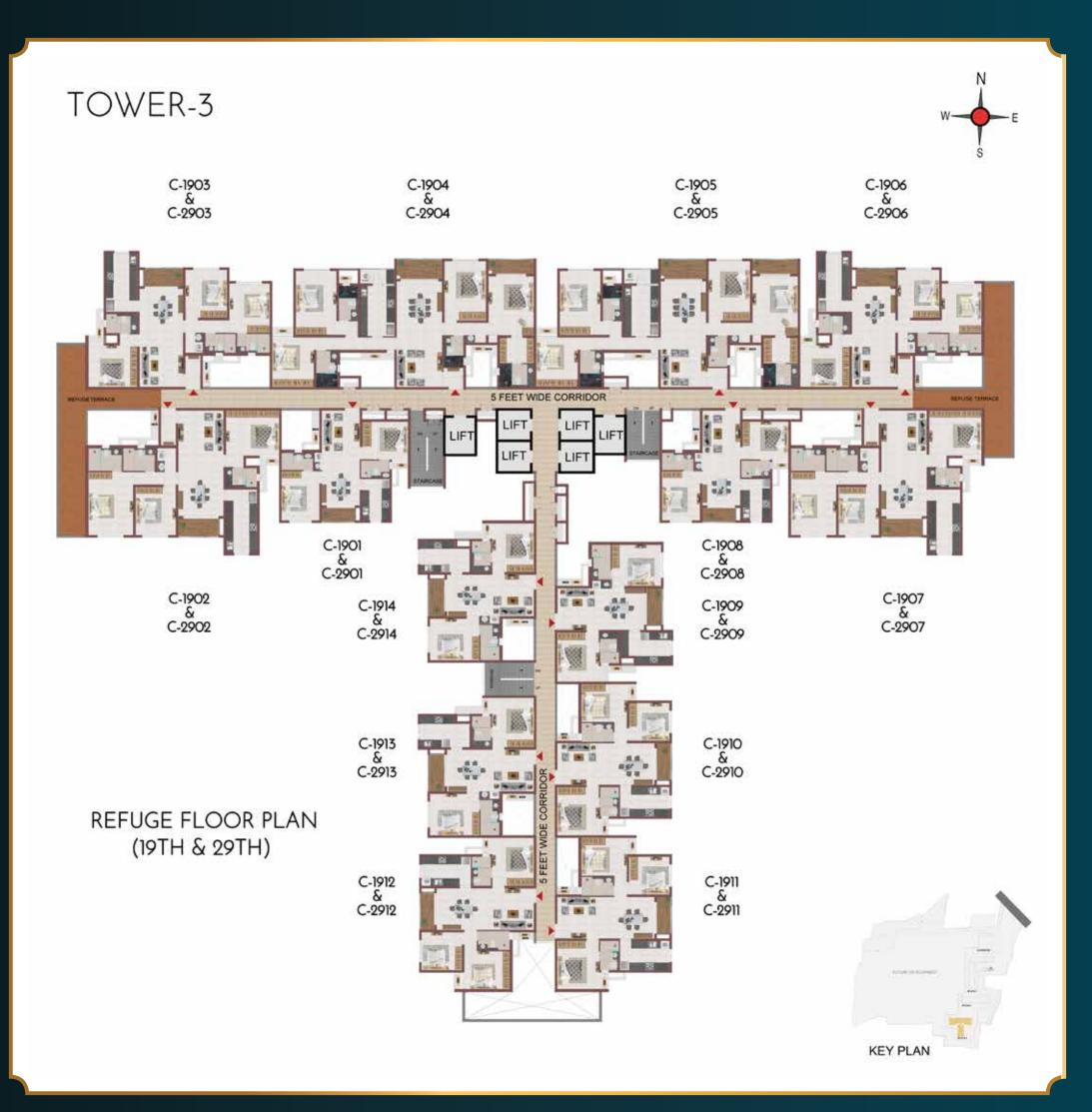















HIGH-RISE ELEVATION VIEW



MASTER & UNIT PLANS DESIGNS ARE BASED ON FIVE IMPORTANT PILLARS IN PLANNING: LIGHT, VENTILATION, VAASTU, PRIVACY AND AESTHETICS

UNIT PLANS

(---

TOWER 1 | A-GO1 & A-101-3601

2BHK

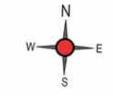


TYPICAL FLOOR (IST TO 36TH)



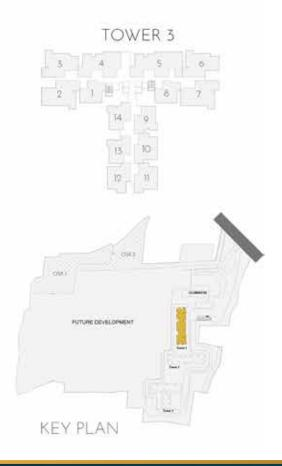
GROUND FLOOR

Tower	Unit No.	Carpet area (sqft)	Balcony area (sqft)	Total carpet area (sqft)	Saleable area (sqft)	Private terrace area (sqft)
TOWER-1	A-G01	698	35	733	1065	66
TOWER-1	A-101-3601	698	35	733	1065	140





TOWER 2



TOWER 1 | A-GO2 & A-102-3602

2BHK

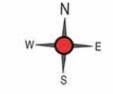


TYPICAL FLOOR (IST TO 36TH)

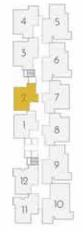


GROUND FLOOR

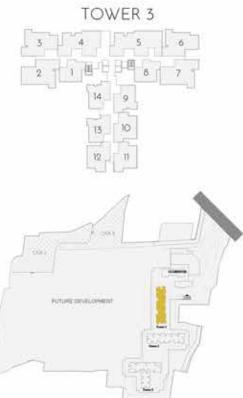
Tower	Unit No.	Carpet area (sqft)	Balcony area (sqft)	Total carpet area (sqft)	Saleable area (sqft)	Private terrace area (sqft)
TOWER-1	A-G02	699	35	734	1069	52
TOWER-1	A-102-3602	699	35	734	1069	2 4 3











KEY PLAN

TOWER 1 | A-G12 & A-112-3612

2BHK



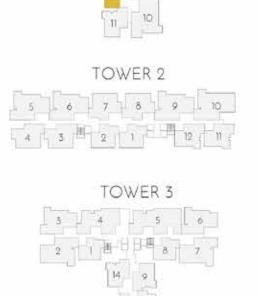
TYPICAL FLOOR (IST TO 36TH)



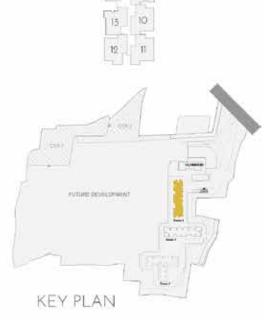
GROUND FLOOR

Tower	Unit No.	Carpet area (sqft)	Balcony area (sqft)	Total carpet area (sqft)	Saleable area (sqft)	Private terrace area (sqft)
Tower-I	A-G12	777	44	821	1189	116
TOWER-I	A-112-3612	777	44	821	1189	





P

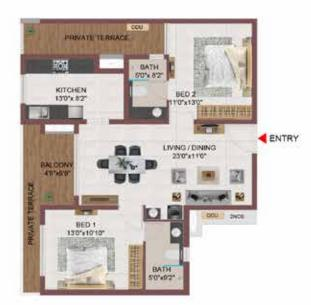


TOWER 1 | A-G11 & A-111-3611

2BHK



TYPICAL FLOOR (IST TO 36TH)



GROUND FLOOR

Tower	Unit No.	Carpet area (sqft)	Balcony area (sqft)	Total carpet area (sqft)	Saleable area (sqft)	Private terrace area (sqft)
TOWER-1	A-GII	774	44	818	1210	117
TOWER-1	A-111-3611	774	44	818	1210	19 (B)

W-S





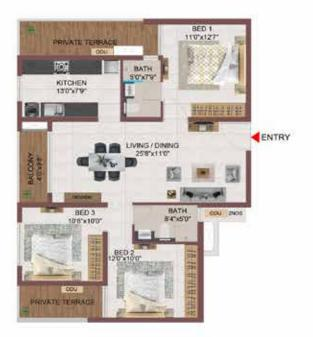


TOWER 1 | A-GO4 & A-104-3604

3BHK

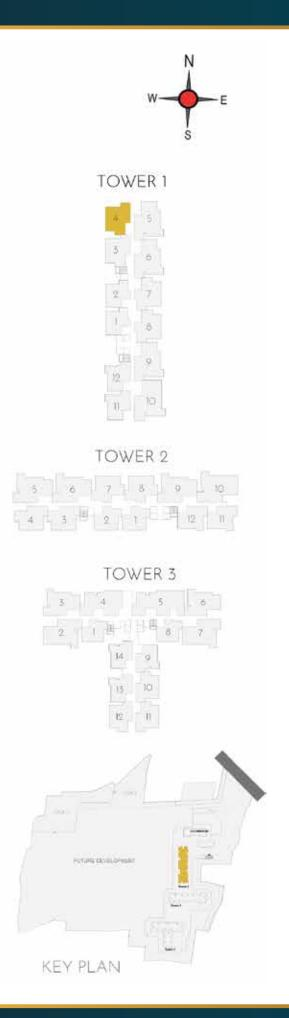


TYPICAL FLOOR (IST TO 36TH)



GROUND FLOOR

Tower	Unit No.	Carpet area (sqft)	Balcony area (sqft)	Total carpet area (sqft)	Saleable area (sqft)	Private terrace area (sqft)
Tower-1	A-G04	895	39	934	1330	117
TOWER-1	A-104-3604	895	39	934	1330	




TOWER 1 | A-GO3 & A-103-3603

3BHK



TYPICAL FLOOR (IST TO 36TH)



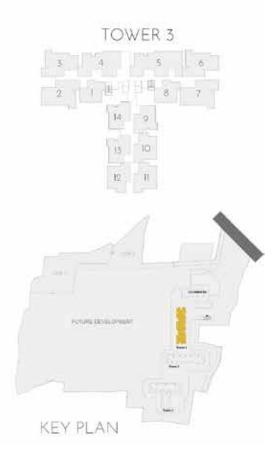
GROUND FLOOR

Tower	Unit No.	Carpet area (sqft)	Balcony area (sqft)	Total carpet area (sqft)	Saleable area (sqft)	Private terrace area (sqft)
TOWER-1	A-G03	897	39	936	1331	113
TOWER-I	A-103-3603	897	39	936	1331	2



E

TOWER 2



TOWER 1 | A-GO7, A-107-3607 & A-108-3608

3BHK







UNIT NO A 107-3607 TYPICA

TYPICAL FLOOR U

UNIT NO A 108-3608

TOWER 2

6 7 8 9 10

3世211世12年11

TYPICAL FLOOR

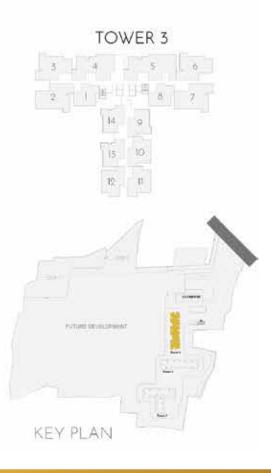
4



UNIT NO A GO7

GROUND FLOOR

Tower	Unit No.	Carpet area (sqft)	Balcony area (sqft)	Total carpet area (sqft)	Saleable area (sqft)	Private terrace area (sqft)
TOWER-I	A-G07	928	39	967	1377	117
TOWER-I	A-107-3607	928	39	967	1377	
TOWER-I	A-108-3608	929	39	968	1379	



TOWER 1 | A-GO6, A-106-3606, A-GO9 & A-109-3609

2BHK & 3BHK



TYPICAL FLOOR (1ST TO 36TH)



GROUND FLOOR

Tower	Unit No.	Carpet area (sqft)	Balcony area (sqft)	Total carpet area (sqft)	Saleable area (sqft)	Private terrace area (sqft)
TOWER-1	A-G06	949	51	1000	1422	188
TOWER-1	A-106-3606	1157	51	1208	1711	-
TOWER-1	A-G09	949	51	1000	1422	184
TOWER-1	A-109-3609	1157	51	1208	1711	: #S







TOWER 3



TOWER 1 | A-G05 & A-105-3605

3BHK

BATH 5'0'x8'6" BED 2 130 x106 BATH 5'0'x7'9 + ODU INCE BED 3 1291110 FOYER 8'2'x3'11" ENTRY UTILITY 5'4"x4'7" THE R LIVING / DINING 25'0"x11'6" (C) ×5. D) 12 🔳 🗊 19 A A HINGH WINI BED 1 110'X130" KITCHEN 15'5"x8'2" 8ATH 5'0'x8'2' III.CO

TYPICAL FLOOR (IST TO 36TH)



GROUND FLOOR

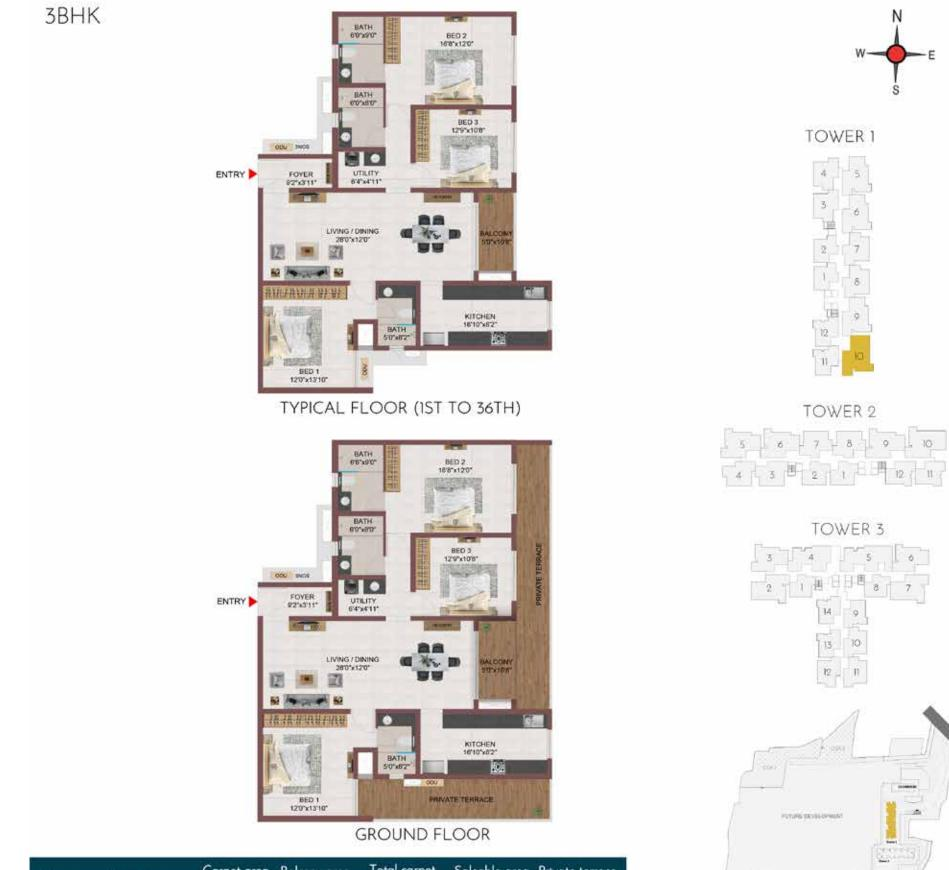
Tower	Unit No.	Carpet area (sqft)	Balcony area (sqft)	Total carpet area (sqft)	Saleable area (sqft)	Private terrace area (sqft)
Tower-1	A-G05	1154	51	1205	1713	276
TOWER-1	A-105-3605	1154	51	1205	1713	

Ν

TOWER 2



TOWER 1 | A-G10 & A-110-3610



See.

KEY PLAN

Tower	Unit No.	Carpet area (sqft)	Balcony area (sqft)	Total carpet area (sqft)	Saleable area (sqft)	Private terrace area (sqft)
TOWER-1	A-G10	1320	53	1373	1935	298
TOWER-I	A-110-3610	1320	53	1373	1935	÷2

TOWER 2 | B-GO2 & B-102-3602

2BHK

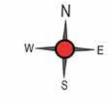


TYPICAL FLOOR (IST TO 36TH)



GROUND FLOOR

Tower	Unit No.	Carpet area (sqft)	Balcony area (sqft)	Total carpet area (sqft)	Saleable area (sqft)	Private terrace area (sqft)
TOWER-2	B-G02	698	35	733	1065	66
TOWER-2	B-102-3602	698	35	733	1065	





TOWER 2



TOWER 2 | B-G01, B-101-3601 & TOWER 3 | C-101-3601, C-G08 & C-108-3608

2BHK



TYPICAL FLOOR (IST TO 36TH)

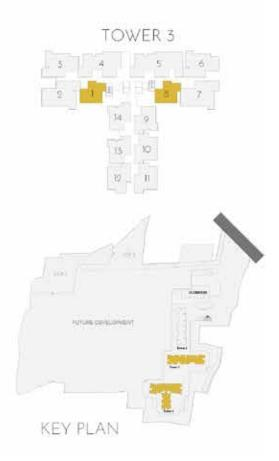


GROUND FLOOR

Tower	Unit No.	Carpet area (sqft)	Balcony area (sqft)	Total carpet area (sqft)	Saleable area (sqft)	Private terrace area (saft)
TOWER-2	B-G01	699	35	734	1070	50
TOWER-2	B-101-3601	699	35	734	1070	-
TOWER-3	C-101-3601	699	35	734	1063	5
TOWER-3	C-G08	699	35	734	1063	50
TOWER-3	C-108-3608	699	35	734	1063	







TOWER 2 | B-G11 & B-111-3611

2BHK



TYPICAL FLOOR (IST TO 36TH)



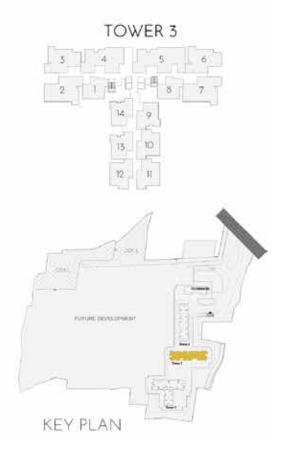
GROUND FLOOR

Tower	Unit No.	Carpet area (sqft)	Balcony area (sqft)	Total carpet area (sqft)	Saleable area (sqft)	Private terrace area (sqft)
Tower-2	B-G11	775	44	819	1189	127
TOWER-2	B-111-3611	775	44	819	1189	2

W-----E







TOWER 2 | B-G12 & B-112-3612

2BHK



TYPICAL FLOOR (IST TO 36TH)



GROUND FLOOR

Tower	Unit No.	Carpet area (sqft)	Balcony area (sqft)	Total carpet area (sqft)	Saleable area (sqft)	Private terrace area (sqft)
TOWER-2	B-G12	777	44	821	1189	117
Tower-2	B-112-3612	777	44	821	1189	÷

W - E



TOWER 2

TOWER 2 | B-GO3, B-103-3603, B-GO4 & B-104-3604

TYPICAL FLOOR





UNIT NO B 103-3603 B 104-3604



Ν

S



UNIT NO A-GO3

GROUND FLOOR



UNIT NO B-GO4

GROUND FLOOR

Tower	Unit No.	Carpet area (sqft)	Balcony area (sqft)	Total carpet area (sqft)	Saleable area (sqft)	Private terrace area (sqft)
TOWER-2	B-GO3	897	39	936	1331	114
TOWER-2	B-103-3603	897	39	936	1331	: *
TOWER-2	B-GO4	897	39	936	1333	114
TOWER-2	B-104-3604	897	39	936	1333	<u>a</u>





TOWER 2 | B-GO7, B-107-3607 & B-108-3608

3BHK





TYPICAL FLOOR



TYPICAL FLOOR UNIT NO B 107-3607

UNIT NO B 108-3608

TOWER 2



PRIVATE KITCHEN 79%130 。影見る。 LIVING / DINING 11/0"x28'8" BATH 7'9"x5'0' BED 1 -10 BATH 12'9'x11'0' RUI I RIA BIS 0"x8"4" 120 ENTRY

UNIT NO B GO7

GROUND FLOOR

Carpet area Balcony area Total carpet Saleable area Private terrace Tower Unit No. (sqft) (sqft) area (sqft) (sqft) area (sqft) B-G07 929 39 968 1379 112 TOWER-2 B-107-3607 929 39 968 TOWER-2 1379 928 39 967 TOWER-2 1377 B-108-3608



TOWER 2 | B-GO6, B-106-3606, B-GO9 & B-109-3609

2BHK & 3BHK



TYPICAL FLOOR (IST TO 36TH)



Tower	Unit No.	Carpet area (sqft)	Balcony area (sqft)	Total carpet area (sqft)	Saleable area (sqft)	Private terrace area (sqft)
TOWER-2	B-G06	949	51	1000	1423	186
TOWER-2	B-106-3606	1157	51	1208	1710	
TOWER-2	B-G09	949	51	1000	1423	192
Tower-2	B-109-3609	1157	51	1208	1711	÷









TOWER 2 | B-G05, B-105-3605 & TOWER 3 | C-G03 & C-103-3603

3BHK



TYPICAL FLOOR (1ST TO 36TH)



GROUND FLOOR

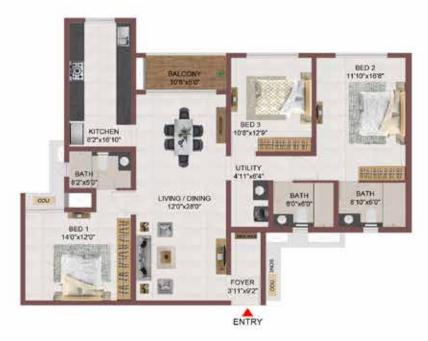
Tower	Unit No.	Carpet area (sqft)	Balcony area (sqft)	Total carpet area (sqft)	Saleable area (sqft)	Private terrace area (sqft)
TOWER-2	B-G05	1156	51	1207	1713	285
TOWER-2	B-105-3605	1156	51	1207	1713	е
TOWER-3	C-G03	1156	51	1207	1712	285
TOWER-3	C-103-3603	1156	51	1207	1712	





TOWER 2 | B-G10 & B-110-3610

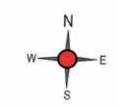
3BHK



TYPICAL FLOOR (IST TO 36TH)



Tower	Unit No.	Carpet area (sqft)	Balcony area (sqft)	Total carpet area (sqft)	Saleable area (sqft)	Private terrace area (sqft)
TOWER-2	B-G10	1318	53	1371	1935	230
Tower-2	B-110-3610	1318	53	1371	1935	2









TOWER 3 | C-G13, C-113 & C-3613

2BHK

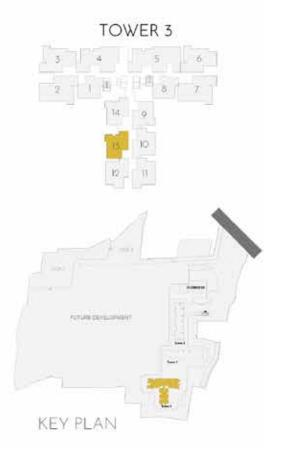


TYPICAL FLOOR (IST TO 36TH)



GROUND FLOOR

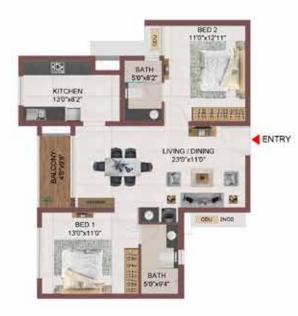
Tower	Unit No.	Carpet area (sqft)	Balcony area (sqft)	Total carpet area (sqft)	Saleable area (sqft)	Private terrace area (sqft)
TOWER-3	C-G13	777	44	821	1189	62
TOWER-3	C-113-3613	777	44	821	1189	



TOWER 3 | C-109-3609 & C-G14-3614

TYPICAL FLOOR

2BHK



UNIT NO C G14-3614

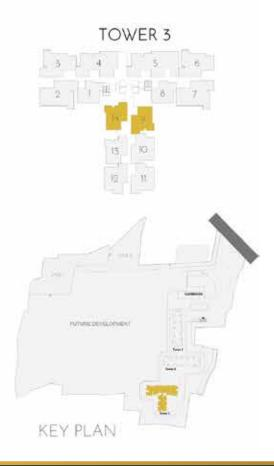
ENTRY

UNIT NO C 109-3609

TYPICAL FLOOR

Tower	Unit No.	Carpet area (sqft)	Balcony area (sqft)	Total carpet area (sqft)	Saleable area (sqft)	Private terrace area (sqft)
TOWER-3	C-109-3609	783	44	827	1196	125
TOWER-3	C-G14-3614	775	44	819	1189	198 198





TOWER 3 | C-G10, C-110-3610, C-G11 & C-111-3611

3BHK

C-111-3611

897

39

936

1333

-

TOWER-3



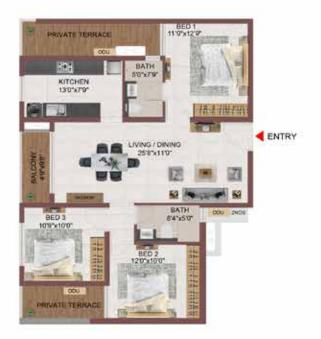
KEY PLAN

TOWER 3 | C-G12 & C-112-3612

3BHK



TYPICAL FLOOR (IST TO 36TH)



GROUND FLOOR

Tower	Unit No.	Carpet area (sqft)	Balcony area (sqft)	Total carpet area (sqft)	Saleable area (sqft)	Private terrace area (sqft)
TOWER-3	C-G12	897	39	936	1335	104
TOWER-3	C-112-3612	897	39	936	1335	

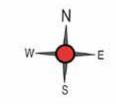
W--E





TOWER 3 | C-GO6 & C-106-3606

3BHK





TYPICAL FLOOR (IST TO 36TH)



GROUND FLOOR

Tower	Unit No.	Carpet area (sqft)	Balcony area (sqft)	Total carpet area (sqft)	Saleable area (sqft)	Private terrace area (sqft)
TOWER-3	C-G06	1154	51	1205	1716	265
Tower-3	C-106-3606,	1154	51	1205	1716	-

TOWER 1





TOWER 3 | C-G07 & C-107-3607

3BHK



TYPICAL FLOOR (IST TO 36TH)



GROUND FLOOR

Tower	Unit No.	Carpet area (sqft)	Balcony area (sqft)	Total carpet area (sqft)	Saleable area (sqft)	Private terrace area (sqft)
TOWER-3	C-G07	1320	53	1373	1935	300
TOWER-3	C-107-3607	1320	53	1373	1935	2

TOWER 2



TOWER 3 | C-G02 & C-102-3602

3BHK



TYPICAL FLOOR (IST TO 36TH)



GROUND FLOOR

Tower	Unit No.	Carpet area (sqft)	Balcony area (sqft)	Total carpet area (sqft)	Saleable area (sqft)	Private terrace area (sqft)
TOWER-3	C-G02	1318	53	1371	1942	286
Tower-3	C-102-3602	1318	53	1371	1942	-

W - E



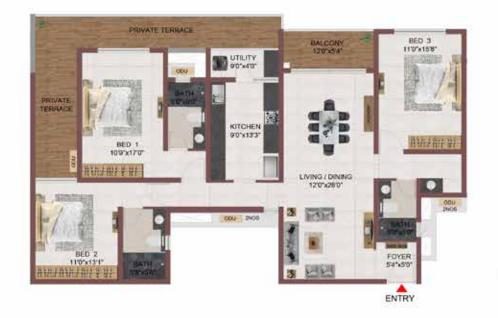
TOWER 2

TOWER 3 | C-GO4, C-104 & C-204





1ST & 2ND FLOOR



GROUND FLOOR

Tower	Unit No.	Carpet area (sqft)	Balcony area (sqft)	Total carpet area (sqft)	Saleable area (sqft)	Private terrace area (sqft)
TOWER-3	C-G04	1384	64	1448	2053	240
TOWER-3	C-104 & C-204	1384	64	1448	2053	<u>.</u>

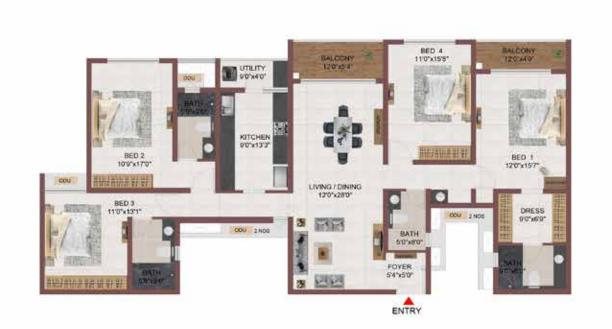
TOWER 1



3BHK

TOWER 3 | C-GO5, C-105-3605 & C-304-3604

4BHK

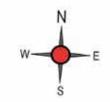


TYPICAL FLOOR (IST TO 36TH)



GROUND FLOOR

Tower	Unit No.	Carpet area (sqft)	Balcony area (sqft)	Total carpet area (sqft)	Saleable area (sqft)	Private terrace area (sqft)
TOWER-3	C-G05	1720	112	1832	2573	251
TOWER-3	C-105-3605	1720	112	1832	2573	17.
TOWER-3	C-304-3604	1720	112	1832	2575	0



TOWER 1





CLUBHOUSE PLAN

1

ENTERTAINMENT & CONVENIENCE

89. MULTIPURPOSE HALL WITH PREFUNCTION LOUNGE
93. LEARNING CENTER
94. BUSINESS CENTER
95. CONFERENCE ROOM
96. ENTERTAINMENT LOUNGE

EXIT

ENTRY

LIFT

50

49

000

-

E

RAMP

35

94

96

1973

ENTERTAINMENT

FACILITIES

129 ATM 131 CAFETERIA 132 FMS ROOM 133 CONVENIO STORE 134 PANTRY & KITCHEN WITH PARTY HALL 135 STORAGE ROOM 136 CLINIC

SWIMMING POOL

49. CHANGING ROOMS (M/F)
50. SHOWER ROOMS (M/F)

KIDS PLAY AREA

114. CRECHE
115. KIDS LIBRARY
116. CONFINED KIDS PLAZA
117. KIDS ROCK CLIMBING WALL WITH BALL PIT
118. TODDLER PLAY AREA
119. DIY TOY TRACK
120. INDOOR TREE PLAZA
121. LEGO WALL
122. KIDS CAMP IN
123. RC RACING TRACK
124. STORY NOOK
125. INTERACTIVE CYCLE RIDER

GROUND FLOOR

7 H H H H



3

33

6

16

120

15

-

217

RECEPTION

ENTRY

1000


DOUBLE HEIGHT WAITING LOUNGE

LOUNG

118

23







FIRST FLOOR





88

88

AV ROOM 2

ENTERTAINMENT & CONVENIENCE

- 88. MINI THEATRE
- 90. STEAM, SAUNA, JACUZZI
- 91. UNISEX SALON AND SPA

SPORTS, FITNESS & WELLBEING

- 108. SQUASH COURT
- 109. BADMINTON COURT
- 110. CRICKET SIMULATOR



SECOND FLOOR





ENTERTAINMENT & CONVENIENCE

- 92. SKY CINEMAS
- 97. PARTY TERRACE AND OUTDOOR DINING
- 98. GUEST BEDROOMS
- 99. PRIVATE TERRACE FOR GUEST



99

THIRD FLOOR



ENTRANCE ARCH WAY VIEW



A MONUMENTAL ROMAN-THEMED ENTRANCE GATEWAY WELCOMES YOU INTO THE COMMUNITY

SPECIFICATIONS

ELITE SPECIFICATION

1.	STRUCTURE	
	Structural System	RCC wall Structure designed for seismic compliant (Zone 3)
	Floor - Floor height (incl. slab)	Will be maintained at 3000mm
2.	WALL FINISH	
	Internal walls	Finished with 2 coats of putty, 1 coat of primer & 2 coats of premium emulsion paint
	Ceiling	Finished with 2 coats of putty, 1 coat of primer & 2 coats of emulsion paint
	Exterior walls	Exterior faces of the building finished with 1 coat of primer & 2 coats of exterior Emulsion paint with color as per architect design
	Bathroom - 1	Glazed / Matte ceramic Tile up to 2350mm height of size 600x1200mm & above false ceiling will be finished with a coat of primer and 1 coats of emulsion paint
	Bathroom - 2	Glazed / Matte ceramic Tile up to 2350mm height of size 600x1200mm & above false ceiling will be finished with a coat of primer and 1 coats of emulsion paint
	Toilet ceiling	Grid type False Ceiling
-7		
5.	FLOOR FINISH WITH SKIRTING	Vitrified tiles of size 600x1200mm
	Foyer, Living, Dining, Internal Corridor & Bedrooms	
	All Bathroom	Anti-skid ceramic tiles of size 600x600mm
	Balcony	Wooden deck finish tiles 200x1200mm
	Private open terrace	
	(if applicable)	Wooden deck finish tiles 200x1200mm
4.	KITCHEN & DINING	
	CP fitting	American Standard or equivalent
	Electrical point	For chimney & water purifier
	Dining	Semi counter mount wash basin wherever applicable.
5.	BALCONY	
	Handrail	MS handrail as per architect's design
6.	BATHROOMS	
	Sanitary fixture	American Standard or Equivalent
	CP fittings	American Standard or Equivalent
	Bathroom - 1	Wall mounted WC with cistern, Health faucet, Single lever diverter
		Rain shower column, Semi-recessed wash basin with long trench designer grating in the showe

		area and fixed glass partition
	Bathroom – 2 :	Wall mounted WC with cistern, Health faucet, Single lever diverter, Shower Head with Semi- recessed wash basin & square designer grating
7.	JOINERY	
	Main door :	Full jamb wooden architrave with double side veneer finish door of size 1200x2350mm
		Ironmongeries like Digital lock system of Yale or equivalent lock, tower bolts, door viewer, safety latch, magnetic catcher, etc.
	Bedroom doors :	Full jamb wooden architrave with double sided laminated finish shutter of size 1000x2350mm
		Ironmongeries like Yale or Dorset OR equivalent lock, designer door handle, magnetic catcher, tower bolt, etc.
	Bathroom doors :	Full jamb wooden architrave with double sided laminated finish shutter of size 800x2350mm
		Ironmongeries like Yale or Dorset OR equivalent lock, designer door handle, tower bolt, door bush etc.
	Terrace doors :	Good quality door frame with FRP shutters of size 750x2100mm with paint finish
		Ironmongeries like thumb turn lock of Yale or Dorset OR equivalent, door bush, tower bolt, Door closer etc.
8.	WINDOWS	
	Windows :	Aluminum powder coated windows with sliding shutter with see through toughened glass, and MS railing on inner side (wherever applicable)
		Sill Treatment with Granite
	French doors :	Aluminum powder coated doors with toughened glass without grill.
	Ventilators :	UPVC frame of fixed frost glass / open-able shutter for ODU access (wherever applicable)
		Soffit and sill treatment with Granite
9.	ELECTRICAL POINTS	
	Power Supply :	3 Phase power supply connection
	Safety device :	MCB & RCCB (Residual Current Circuit breaker)
	Switches & sockets :	Modular box, modular switches & sockets of GM Switches or equivalent will be provided
	Wires :	Fire Retardant Low Smoke (FRLS) copper wire of a quality BIS brand polycab or equivalent will be provided
	5 AMP socket (outdoor) :	Point provided in the living balconies in recommended location.
	Foot lamp :	Provided in all bedrooms
	Fan :	Point provided in kitchen
	TV :	Point in Living & any one bedroom and provision in other bedrooms
	Data :	Point in Living & any one bedroom
	Split-air conditioner :	Points will be given in living / Dining and in all bedrooms
	Exhaust fan :	Point will be provided in all bathrooms

Geyser

Back-up

SPECIFICATIONS COMMON TO BUILDING COMPLEX

: Geyser point will be provided in all bathrooms: 400W for 2 BHK & 500W for 3 BHK

COMMON FEATURES:	
Lift :	Elevators of 20 passenger automatic lift will be provided with MS finish
Back-up :	100% Power backup for common amenities such as Clubhouse, lifts, WTP, STP & common area lighting
Name board :	Apartment owner name will be provided in ground floor
Lift fascia :	Granite / Marble or equivalent cladding at all levels
Lobby :	Granite / Marble or equivalent flooring at Ground floor & first floor & Tile flooring at other levels
Corridor :	Tiles flooring at all levels
Corridor wall dado :	Wall tiles up to height 2350mm
Staircase floor :	Granite flooring at all levels
Staircase handrail :	MS handrail with enamel paint finish in all floors
Terrace floor :	Cooling tile flooring
OUTDOOR FEATURES:	
Water storage :	Centralized UG sump with WTP (Min. requirement as per water test report)
Rain water harvest :	Rain water harvesting site
STP :	Centralized Sewage Treatment plant
Safety :	CCTV surveillance cameras will be provided all round the building at pivotal Locations in ground level
Well defined walkway :	Walkway spaces well defined as per landscape design intent
Security :	Security booth will be provided at the entrance / exit facilitated with MY GATE App
Compound wall :	Site perimeter compound wall with entry gates for a height of 1800mm and Featured Compound wall (wherever applicable) As per design intent
Landscape :	Suitable landscape at appropriate places in the project as per design intent
Driveway :	Convex mirror for safe turning in driveway in / out
External Driveway :	Interlocking paver block or equivalent flooring with demarcated driveway as per landscape design intent
	Granite / Cobble stone flooring finish in entrance driveway and block lobby entrances.

SUPERIOR SPECIFICATION

1.	STRUCTURE	
	Structural System :	RCC wall Structure designed for seismic compliant (Zone 3)
	Floor - Floor height (incl. slab) :	Will be maintained at 3000mm
•		
2.	WALL FINISH	
	Internal walls :	Finished with 2 coats of putty, 1 coat of primer & 2 coats of premium emulsion paint
	Ceiling :	Finished with 2 coats of putty, 1 coat of primer & 2 coats of emulsion paint
	Exterior walls :	Exterior faces of the building finished with 1 coat of primer & 2 coats of exterior Emulsion paint with color as per architect design
	Bathroom - 1 :	Glazed / Matte ceramic Tile up to 2350mm height of size 600x1200mm & above false ceiling will be finished with a coat of primer and 1 coats of emulsion paint
	Bathroom - 2 :	Glazed / Matte ceramic Tile up to 2350mm height of size 600x1200mm & above false ceiling will be finished with a coat of primer and 1 coats of emulsion paint
	Bathroom - 3 :	Glazed / Matte ceramic Tile up to 2350mm height of size 600x1200mm & above false ceiling will be finished with a coat of primer and 1 coats of emulsion paint
	Toilet ceiling :	Grid type False Ceiling
3.	FLOOR FINISH WITH SKIRTING	
	Foyer, Living, Dining :	Vitrified tiles of size 600x1200mm
	Internal Corridor & Bedrooms	
	All Bathroom :	Anti-skid ceramic tiles of size 600x600mm
	Balcony :	Wooden deck finish tiles 200x1200mm
	Private open terrace (if applicable) :	Wooden deck finish tiles 200x1200mm
4.	KITCHEN & DINING	
	CP fitting :	American Standard or Equivalent
	Electrical point :	For chimney & water purifier
	Dining :	Counter top wash basin (wherever applicable)
5.	BALCONY	
	Handrail :	MS handrail as per architect's design
6.	BATHROOMS	
	Sanitary fixture :	American Standard or equivalent
	CP fittings :	American Standard or equivalent

	Bathroom 01 :	Wall mounted WC with cistern, Health faucet, Single lever diverter Rain shower column, counter top wash basin with long trench designer grating in the shower area with fixed glass partition
	Bathroom 02 :	Wall mounted WC with cistern, Health faucet, Single lever diverter, Shower head with Counter mount wash basin & square designer Grating with Fixed Glass Partition
	Bathroom 03 :	Wall mounted WC with cistern, Health faucet, Single lever diverter, Shower head with Counter mount wash basin & square designer grating
7.	JOINERY	
	Main door :	Full jamb wooden architrave with double side veneer finish door of size 1200x2350mm
		Ironmongeries like Digital lock system of Yale or equivalent lock, tower bolts, door viewer, safety latch, magnetic catcher, etc.
	Bedroom doors :	Full jamb wooden architrave with double sided laminated finish shutter of size 1000x2350mm
		Ironmongeries like Yale OR Dorset OR equivalent lock, designer door handle, magnetic catcher, tower bolt, etc.
	Bathroom doors :	Full jamb wooden architrave with double sided laminated finish shutter of size 800x2350mm
		Ironmongeries like one side coin Yale OR Dorset OR Equivalent & designer door handle of without Key, door bush
	Terrace doors :	Good quality door frame with FRP shutters of size 750x2100mm with paint finish
		Ironmongeries like thumb turn lock of Yale OR Dorset OR equivalent, door bush, tower bolt, door closure etc.
8.	WINDOWS	
	Windows :	Aluminum powder coated windows with sliding shutter with see through toughened glass, and MS grill on inner side (wherever applicable)
		Sill Treatment with Granite
	French doors :	Aluminum powder coated and doors with toughened glass with without grill
	Ventilators :	UPVC frame of fixed frost glass / open-able shutter for ODU access (wherever applicable)
		Soffit and sill treatment with Granite
9.	ELECTRICAL POINTS	
	Power Supply :	3 Phase power supply connection
	Safety device :	MCB & RCCB (Residential Current Circuit breaker)
	Switches & sockets :	Modular box, modular switches & sockets of GM Switches or equivalent will be provided
	Wires :	Fire Retardant Low Smoke (FRLS) copper wire of a quality BIS brand polycab or equivalent will be provided
	5 AMP socket (outdoor) :	Point provided in the living balconies in recommended location
	Foot lamp :	Provided in all bedrooms
	Fan :	Point provided in kitchen

Data

Split- air conditioner

Exhaust fan

Geyser

Back-up

SPECIFICATIONS COMMON TO BUILDING COMPLEX

COMMON	N FEATURES:

Lift :	Elevators of 20 passenger automatic lift will be provided with MS finish
Back-up :	100% Power backup for common amenities such as Clubhouse, lifts, WTP, STP & common area lighting
Name board :	Apartment owner name will be provided in ground floor
Lift fascia :	Granite / Marble or equivalent cladding at all levels
Lobby :	Granite / Marble or equivalent flooring at Ground, first floor & Tile flooring at other levels
Corridor :	Tiles flooring at all levels
Corridor wall dado :	Wall tiles up to False ceiling height
Staircase floor :	Granite flooring at all levels
Staircase handrail :	MS handrail with enamel paint finish in all floors
Terrace floor :	Cooling tile flooring
OUTDOOR FEATURES:	

Centralized UG sump with WTP (Min. requirement as per water test report)
Rain water harvesting site
Centralized Sewage Treatment plant
CCTV surveillance cameras will be provided all round the building at pivotal Locations in ground level
Walkway spaces well defined as per landscape design intent
Security booth will be provided at the entrance / exit facilitated with MY GATE App
Site perimeter compound wall with entry gates for a height of 1800mm and Featured Compound wall (wherever applicable) as per design intent
Suitable landscape at appropriate places in the project as per design intent
Convex mirror for safe turning in driveway in / out
Interlocking paver block or equivalent flooring with demarcated driveway as per landscape design intent
Granite / Cobble stone flooring finish in entrance driveway and block lobby entrances

Point in Living & any one bedroom and provision in other bedrooms

Point in Living & any one bedroom

Points will be given in living / Dining and in all bedrooms

Point will be provided in all bathrooms

Geyser point will be provided in all bathrooms

400W for 2 BHK, 500W for 3 BHK & 650W for 4 BHK

PINNACLE SPECIFICATION


1.	STRUCTURE	
	Structural System :	RCC wall Structure designed for seismic compliant (Zone 3)
	Floor - Floor height (incl. slab) :	Will be maintained at 3000mm
2.	WALL FINISH	
	Internal walls :	Finished with 2 coats of putty, 1 coat of primer & 2 coats of premium emulsion paint
	Ceiling :	Finished with 2 coats of putty, 1 coat of primer & 2 coats of emulsion paint
	Exterior walls :	Exterior faces of the building finished with 1 coat of primer & 2 coats of exterior Emulsion paint with color as per architect design
	Bathroom 1, 2 & 3 :	Designer tiles of size 600x1200mm up to 2350mm height & above false ceiling will be finished with a coat of primer and 1 coats of emulsion paint
	Bathroom 4 :	Glazed / Matte ceramic Tile up to 2350mm height of size 600x1200mm & above false ceiling will be finished with a coat of primer and 1 coats of emulsion paint
	Toilet ceiling :	Grid type false ceiling
3.	FLOOR FINISH WITH SKIRTING	
	Foyer, Living, Dining, Kitchen & Internal Corridor :	Vitrified tiles of size 600x1200mm
	BEDROOM	
	All Bedrooms :	Vitrified tiles of size 600x1200mm
	Bathroom 1 :	Anti-skid ceramic tiles of size 600x600mm with granite on flooring in shower area
	Bathroom 2 & 3 :	Anti-skid ceramic tiles of size 600x600mm with granite flooring in shower area
	Bathroom 4 :	Anti-skid ceramic tiles of size 600x600mm
	Balcony :	Wooden finish deck tiles 200x1200mm
	Private open terrace (if applicable) :	Wooden finish deck tiles 200x1200mm
4.	KITCHEN & DINING	
	CP fitting :	Kohler OR equivalent
	Electrical point :	For chimney, dishwasher & water purifier
	Dining wash basin :	Counter mounted wash basin wherever applicable
5.	BALCONY	
	Handrail :	MS handrail as per architect's design
6.	BATHROOMS	
	CP & Sanitary fixture :	Kohler OR equivalent

	Bathroom 1 :	Wall mounted WC with cistern, Health faucet, Rain shower column, fixed glass partition and openable glass door and Counter top wash basin & 2 feet long trench in the shower area
	Bathroom 2 & 3 :	Wall mounted WC with cistern, Health Faucet, Rain shower and Counter top wash basin with fixed glass partition & designer square grating
	Bathroom 4 :	Wall mounted WC with cistern, Health faucet, Shower Head, Counter top wash basin with designer square grating in the shower area
7.	JOINERY	
	Main door :	Full jamb wooden architrave and paneling with, double side veneer finish door of size 1200x2350mm
		Ironmongeries like Digital lock system of Yale or equivalent lock, tower bolts, door viewer, safety latch, magnetic catcher, etc.
	Bedroom doors :	Full jamb wooden architrave with double sided laminated finish shutter of size 1000x2350mm
		Ironmongeries like Yale or Dorset or equivalent lock, designer door handle, tower bolt & magnetic catcher, etc.
	Bathroom doors :	Full jamb wooden architrave with double side laminated door of size 800x2350mm
		Ironmongeries like one side coin & thumb turn lock of Yale or Dorset or equivalent without key, designer door handle, tower bolt & door bush
	Terrace doors :	Good quality door frame with FRP shutters of size 750x2100mm with paint finish
		Ironmongeries like thumb turn lock of Yale OR Dorset equivalent Door bush, tower bolt, door closure etc.
8.	WINDOWS	
	Windows :	Aluminum powder coated windows with sliding shutter with see through toughened glass, and MS railing on inner side (wherever applicable)
		Sill Treatment with Granite
	French doors :	Aluminum powder coated windows and doors with toughened glass without grill
	Ventilators :	UPVC frame of fixed frost glass / open-able shutter for ODU access (wherever applicable)
		Soffit treatment with Granites
9.	ELECTRICAL POINTS	
	Power Supply :	3 Phase power supply connection
	Safety device :	MCB & RCCB (Residential Current Circuit breaker)
	Switches & sockets :	Smart switches & sockets of GM or equivalent will be provided
	Wires :	Fire Retardant Low Smoke (FRLS) copper wire of a quality BIS brand polycab or equivalent will be provided
	5 AMP socket (outdoor) :	Point provided in the Living Balcony in recommended location
	Foot lamp :	Provided in all bedrooms
	TV :	Point in Living & any one bedroom and provision in other bedrooms

Fan	: Point provided in kitchen
Data	: Point in Living & any one bedroom
Split-air conditioner	: Points will be given in living / dining and in all bedrooms
Exhaust fan	: Point will be provided in all bathrooms
Geyser	: Geyser point will be provided in all bathrooms
Back-up	: 750W for 3 BHK & 4 BHK
SPECIFICATIONS COMMON	
TO BUILDING COMPLEX	
COMMON FEATURES:	
Lift	: Elevators of 20 passenger automatic lift will be provided with MS finish
Back-up	: 100% Power backup for common amenities such as Clubhouse, lifts, WTP, STP & common area lighting
Name board	: Apartment owner name will be provided in ground floor
Lift fascia	: Granite / Marble or equivalent cladding at all levels
Lobby	: Granite / Marble or equivalent flooring at Ground floor & first floor & Tile flooring at other levels
Corridor Flooring	Tiles of size 800x1600mm
Corridor wall	: Wall tiles of size 800x1600mm up to False ceiling height
Staircase floor	: Granite flooring at all levels
Staircase handrail	: MS handrail with enamel paint finish in all floors
Terrace floor	Cooling tile flooring
OUTDOOR FEATURES:	
Water storage	: Centralized UG sump with WTP (Min. requirement as per water test report)
Rain water harvest	Rain water harvesting site
STP	: Centralized Sewage Treatment plant
Safety	: CCTV surveillance cameras will be provided all-round the building at pivotal locations in ground level
Well defined walkway	: Walkway spaces well defined as per landscape design intent
Security	: Security booth will be provided at the entrance / exit facilitated with MY GATE App
Compound wall	: Site perimeter compound wall with entry gates for a height of 1800mm and Featured Compound wall (as per design intent)
Landscape	: Suitable landscape at appropriate places in the project as per design intent
Driveway	: Convex mirror for safe turning in driveway in / out
External Driveway	: Interlocking paver block/equivalent flooring with demarcated driveway as per landscape design intent
	: Granite / Cobble stone flooring finish in entrance driveway and block lobby entrances



COMMUNITY ENTRANCE VIEW



A PRESTIGIOUS ROMAN-THEMED RESIDENTIAL COMMUNITY

LOCATION MAP



LOCATION ADVANTAGES

EDUCATIONAL INSTITUTIONS

| Preschools

Chocolate Kids Play school	2 mins
Learn Hub-Pre School	8 mins
Peekaboo Play School & Learning Centre	12 mins
RiDi Mindz International Preschool	15 mins
Sparkle Montessori Preschool	12 mins
Kidz Wonder World Preschool	12 mins

| Schools

Christwood School	10 mins
St. Joseph's Matric School	2 mins
Colours Indian School	3 mins
Zion Matriculation. Hr. Sec. School	20 mins
Mount Carmel Matriculation School	15 mins
Crescent School	15 mins

| Colleges

Agni College of Technology	12 mins
Tagore Engineering College	3 mins
Sri Balaji Arts & Science (Co-Education) College	7 mins
Prince Dr. K. Vasudevan College of Engineering and	
Technology	7 mins
Meenakshi medical college	4 mins

| Universities

Vellore Institute of Technology - VIT Chennai	1 min
Tamil Nadu Physical Education and Sports University	3 mins
IIITDM	2 mins
Crescent Institute of Science and Technology	8 mins

HEALTH CARE

Clinics	
Revathi Lakshmi clinic	10 mins
Vinayaga Homeo Clinic	2 mins
CCi Clinic	3 mins
SS Polyclinic	2 mins
White Pebbles Dental Clinic	3 mins
Chakra Dental Care & Orthodontic Center	2 mins

| Hospitals

Kathir Memorial Hospital	2 mins
VITC Health Centre	2 mins
Sri Meenachi Hospital	2 mins
Arokia Annai Hospital	10 mins
SS Poly clinic	2 mins
A.R Poly Clinic	7 mins

| 24 Hrs Multi-speciality Hospitals

Meenachi multi-speciality Hospital	1 min
OneHealth Super Speciality Hospital	5 mins
Chettinad Super Speciality Hospital	18 mins
COSH Hospital - Ortho Multi-speciality	20 mins
Sri Multi-speciality Homeopathy Clinic	14 mins

WORK PLACE

| Business Hubs

Gateway Office Parks	15 mins
KRISP IT Park	1 min
Siruseri IT Park	12 mins

| Companies

ReDIM Information Systems Private Limited	18 mins
Rialto Enterprises Pvt Ltd	1 min
Fourrts India Pvt Ltd (Plant 2)	5 mins
HTC Global Services	15 mins

RESTAURANTS, ENTERTAINMENT & SHOPPING

Malls	
Vivira Mall	28 mins
The Marina Mall	20 mins
Restaurants	
Meat and eat	1 min
Faasos	1 min
Behrouz Biryani	1 min
Tongue Restaurant	3 mins
Pubs	

Chill The Bar	15 mins
Hiside Bar	18 mins
Wings Bar	15 mins
Rain Tree Resto Club	18 mins

| Theatres

Sri Venkateswara Theatre 4K A/c dts	20 mins
MR Theatre	20 mins
Vidya Theatre A/c RGB Laser	20 mins
Kumaran Cinemas	20 mins

| Shopping Centres

Ambika Home Appliances & Shopping Complex	2 mins
Krishna shopping Mall - Padur	15 mins

OTHERS

| Parks

Nandha Nagar Park	5 mins
Childrens park	3 mins
Fortune City Nagar Park	3 mins
Sudharsan Nagar Park	20 mins

| Petrol Bunks

HP Petroleum	1 min
Indian Oil Petrol Bunk Chokalingam Enterprises	5 mins
Bharat Petroleum, Petrol Pump - M.C. Agencies City	
Connections	6 mins


| Bus Stands

Kilambakkam bus depot	7 mins
Killakottaiyur bus stop	2 mins
Melakottaiyur bus stop	1 min
Malrosapuram bus stop	2 mins
Samathuvapuram bus stop	2 mins

| Airport

Chennai International Airport	35 mins
Railway Station	
Urappakkam	15 mins
Vandalur	10 mins
Guduvancheri	21 mins
Perungulattur	20 mins





GAZEBO VIEW

PAYMENT SCHEDULE



Booking advance	-	10%
Agreement Signing	-	35%
Commencement of Foundation	-	7.5%
Commencement of Basement Roof		7.5%
Commencement of Ground Floor	-	5.0%
Commencement of 5th Floor Roof		5.0%
Commencement of 10th Floor Roof	-	5.0%
Commencement of 15th Floor Roof		5.0%
Commencement of 20th Floor Roof	-	5.0%
Commencement of 25th Floor Roof	-	5.0%
Commencement of 30th Floor Roof	-	2.5%
Commencement of 35th Floor Roof	-	2.5%
Completion of Flooring Respective Unit		2.5%
Handing Over	-	2.5%
Total		100%



INTERNATIONAL SCHOOL

CASAGRAND INTERNATIONAL SCHOOL OFFERS EVERY CHILD AN AMIABLE ENVIRONMENT THAT NURTURES THE CHILD'S POTENTIAL AND EXPANDS THE CHILD'S THINKING, THEREBY MAKING THEM HAPPY AND CONFIDENT INDIVIDUALS WHO ARE READY FOR THE FUTURE.



MALL

DISCOVER A WORLD OF CONVENIENCE AT OUR VIBRANT MALL – WHERE SHOPPING, DINING, AND ENTERTAINMENT SEAMLESSLY CONVERGE FOR A PERFECT BLEND OF MODERN LIFESTYLE.



AWARDS







COIMBATORE OFFICE: Sri Dwaraka, No. 1-A,

CORPORATE OFFICE:

NPL Devi, New No. 111, Old No. 59,

LB Road, Thiruvanmiyur,

Chennai - 600 041.

Ph: +91-44 4411 1111

Mob: 8939977577

Fax: +91-44 4315 0512

B.R. Nagar Main Road Singanallur Post, Coimbatore - 641 005 Ph: +91-72993 70001

BENGALURU OFFICE:

Salma Bizhouse, 34/1, 4th Floor, Manee Avenue Road, Opp. Lakeside Hospital, Ulsoor Lake, Bengaluru - 560 042. Ph: +91-80 4666 8666

DUBAI OFFICE:

4th Floor, Block-B, Business Village, Dubai United Arab Emirates, PO Box. 183125 Ph: +971-565302759

RERA: TN/35/Building/0053/2024 | www.rera.tn.gov.in

Disclaimer: Whilst reasonable care has been taken in preparing the brochure and constructing the model and sales gallery show flat (the materials), the developer and its agents shall not be held responsible for any inaccuracies in their contents or between the materials and the actual unit. All statements, literature and depictions in the materials are not to be regarded as a statement or representations of the fact. Visual representation such as layout plans, finishes, illustrations, pictures, photographs and drawings contained in the materials are artists' impressions only and not representations of fact. Such materials are for general guidance only and should not be relied upon as accurately describing any specific matter. All information, specifications, plans and visual representations contained in the materials are subject to changes from time to time by the developer and/or the competent authorities and shall not form part of the offer or contract. The sales and purchase agreement shall form the entire agreement between the developer and the purchaser and shall in no way be modified by any statement, representations or promises (whether or not contained in the materials and or materials and the agreements given for kitchen includes utility area also. All measurements for all rooms are in feet, inches and metres.